

# Exclusive<sup>2</sup>

24, 30 & 35



Compact cupboard fit



Low lift weight

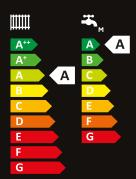


OpenTherm ready



Easy to read pressure gauge







NOx class 6



Frost protection



Improved digital display













Exclusive<sup>2</sup>

## Features & specification

The Ideal Exclusive<sup>2</sup>, combination boiler is available in outputs of 24, 30 and 35 kW providing a cost effective heating solution for a range of domestic installations.

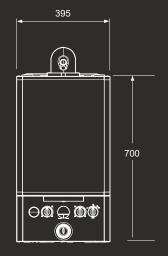
Complete with domestic hot water temperature controls including a switched preheat function, mechanical built-in timer and a digital operating status & diagnostic display, the Exclusive<sup>2</sup> provides reliable control of the homes heating and hot water performance.

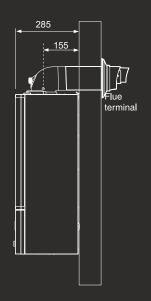
#### QUALITY AND RELIABILITY AS STANDARD

- Quick and easy to install
- Low lift weight
- Compact cupboard fit
- Easy access to all components
- Tried and tested technology (including Grundfos pump)
- Fast fix flue turret connections
- Mechanical timer in-built as standard
- Easy to read pressure gauge
- Digital operating & diagnostic display

- Boiler frost protection included
- OpenTherm wiring for enhanced load compensation
- Ideal OpenTherm wired room thermostat available for Boiler Plus compliance
- Pump/diverter valve exercise
  & anti-cycling functions
- Fast hot water response through DHW preheat
- · Made in the UK
- Fully supported by Ideal Service Division

#### Clearances & dimensions





Dimensions in mm.

### Technical specification

EXCLUSIVE <sup>2</sup> MODELS	EXCLUSIVE <sup>2</sup> 24	EXCLUSIVE <sup>2</sup> 30	EXCLUSIVE <sup>2</sup> 35
Weight (packaged) (kg)	33.7	33.7	33.8
Max installation weight (kg)	29.9	29.9	30.0
CH output (kW) min/max mean 70°C	4.8 - 24.2	6.1 - 24.2	7.1 - 24.2
CH output (kW) min/max mean 40°C	5.1 - 25.6	6.4 - 25.6	7.5 - 25.6
DHW output (kW) max	24.2	30.3	35.3
DHW flow rate I/min. 35°C rise	9.9	12.4	14.5
SEDBUK rating (2005) %	91.0	91.1	91.0
SEDBUK rating (2009/2012) %	89.0	89.0	88.9
NOx classification	CLASS 6	CLASS 6	CLASS 6
Water heating efficiency class	А	А	А
Max horizontal flue (m)	9	8	6
Max vertical flue (m)	7.5	7.5	7.5
Seasonal space heating efficiency class	А	А	А
Seasonal space heating energy efficiency ( $\eta s$ ) %	94	94	94
Sound power level, indoors (LwadB)	46	46	41

